
# Rapidly Prototyping Interfaces with InDesign: A Comprehensive Guide

In the fast-paced world of product development, it's essential to quickly and efficiently create prototypes of your user interfaces (UIs) to test and refine your designs. Adobe InDesign is a powerful design tool that can be used for a wide range of purposes, including rapid UI prototyping.



#### Rapidly Prototyping Interfaces with InDesign

by Bozena Kasztelan

★ ★ ★ ★ ★ 5 out of 5

Language : English

File size : 33165 KB

Text-to-Speech : Enabled

Enhanced typesetting: Enabled

Print length : 261 pages

Screen Reader : Supported

\*\*Text-to-Speech : Supported\*\*

\*\*Text-to-S



This comprehensive guide will provide you with all the knowledge and techniques you need to rapidly prototype UIs with InDesign. We'll cover everything from creating basic wireframes to building interactive prototypes, and we'll provide tips and best practices for working efficiently and creating high-quality prototypes.

#### Chapter 1: Getting Started with InDesign for UI Prototyping

In this chapter, we'll introduce you to the basics of InDesign and show you how to set up your workspace for UI prototyping. We'll also cover some of

the essential tools and features that you'll need to know in Free Download to get started.

#### **Topics covered:**

- Understanding the InDesign interface
- Setting up your workspace for UI prototyping
- Essential tools and features for UI prototyping

#### **Chapter 2: Creating Basic Wireframes**

Wireframes are simple, low-fidelity representations of your UI designs. They're used to define the basic layout and structure of your interface, and they're a great way to quickly test out different ideas.

In this chapter, we'll show you how to create basic wireframes in InDesign. We'll cover topics such as using grids and guides, creating basic shapes, and adding text and images.

#### **Topics covered:**

- Using grids and guides to create a wireframe
- Creating basic shapes in InDesign
- Adding text and images to a wireframe

#### **Chapter 3: Refining Wireframes and Creating Mockups**

Once you have a basic wireframe, you can start to refine it and add more detail. In this chapter, we'll show you how to create mockups of your UI designs. Mockups are more detailed than wireframes, and they can be used to communicate your design ideas to stakeholders.

We'll cover topics such as adding color and styles to your mockups, using InDesign's drawing tools to create custom elements, and exporting your mockups for sharing.

#### **Topics covered:**

- Adding color and styles to a mockup
- Using InDesign's drawing tools to create custom elements
- Exporting your mockups for sharing

#### **Chapter 4: Creating Interactive Prototypes**

Interactive prototypes are a great way to test out the functionality of your UI designs. In this chapter, we'll show you how to create interactive prototypes in InDesign using the InVision plugin.

We'll cover topics such as adding hotspots to your prototypes, linking pages together, and creating simple animations.

#### **Topics covered:**

- Adding hotspots to a prototype
- Linking pages together in a prototype
- Creating simple animations in a prototype

#### **Chapter 5: Best Practices for Rapid UI Prototyping with InDesign**

In this chapter, we'll share some best practices for rapid UI prototyping with InDesign. We'll cover topics such as organizing your files, working efficiently, and collaborating with others.


By following these best practices, you can save time, improve the quality of your prototypes, and work more effectively with your team.

#### **Topics covered:**

- Organizing your files for efficient prototyping
- Working efficiently with InDesign for prototyping
- Collaborating with others on UI prototyping projects

This comprehensive guide has provided you with all the knowledge and techniques you need to rapidly prototype UIs with InDesign. By following the steps outlined in this guide, you can quickly and efficiently create high-quality prototypes that will help you to test and refine your designs.

We encourage you to experiment with the techniques described in this guide and to develop your own workflows for rapid UI prototyping. With a little practice, you'll be able to create professional-quality prototypes that will impress your stakeholders and help you to bring your product to market faster.



#### **Rapidly Prototyping Interfaces with InDesign**

by Bozena Kasztelan


★ ★ ★ ★ 5 out of 5
Language : English
File size : 33165 KB
Text-to-Speech : Enabled
Enhanced typesetting : Enabled
Print length : 261 pages
Screen Reader : Supported





## **Unveiling the Timeless Allure of Danish Modern: Where Art Meets Design**

Danish Modern: A Fusion of Art and Function In the annals of design history, Danish Modern stands as a testament to the enduring power of...



### The Most Comprehensive PCOS Diet Cookbook for a Healthier You!

If you're one of the millions of women with PCOS, you know that managing your symptoms can be a challenge. But it doesn't have to be! This PCOS diet...